

A DISTINCTIVE MEMBER OF THE HOUSE OF ROHL



HOUSE OF ROHL

PERRIN & ROWE
SHAWS | VICTORIA + ALBERT

Explore the collection at houseofrohl.uk

THE STORY CRAFT TELLS

Victoria + Albert is a member of the House of Rohl, a collection of artisan brands recognised for their artistry and heritage.

The Rohl family have spent a lifetime seeking stories of dedication, passion and craft. They have brought together diverse brands, exceptional in their category, that complement each other. Independent spirits, but shared values. A belief that quality starts with the material, design is in the detail and craftsmanship is paramount.

Distinctive stories are what makes life exceptional. At the House of Rohl, we discover time-honoured craft, revealing stories unlike any other. Stories of place and provenance. Stories of ingenuity and invention. Stories of a relentless pursuit of perfection.

Welcome to the House of Rohl®

A lifetime of luxury bathing

Victoria + Albert Baths was born out of a passion for luxury bathing.

The vision was simple: to set the standard for style, innovation and performance in bathing products. Today, 25 years after Victoria + Albert was founded, our award-winning baths and basins are found in some of the world's most desirable homes and hotels.

Luxury is in the detail. From the quality craftsmanship and materials that go into each of our products, to the support from experts in our customer services team. We deliver all over the world, each order rapidly dispatched from our international distribution centres. With the peace of mind of a 25-year domestic guarantee, choosing Victoria + Albert is an investment for life.



Colour collaboration with **Wallpaper***

As we are learning to spend more time in a single location, in the cocoon of familiar environments, our focus increasingly turns to those surroundings, the spaces in which we live and work, relax and contemplate.

Victoria + Albert has collaborated with Wallpaper* to develop three new colour palettes that add joy and calm to inner sanctums. Compiled by Wallpaper* editor-in-chief Sarah Douglas, the three new palettes have been chosen to represent three different moods.

Visit our website to view the whole range and visualise your design: www.vandabaths.com

Wavelengths

Dune Retreat

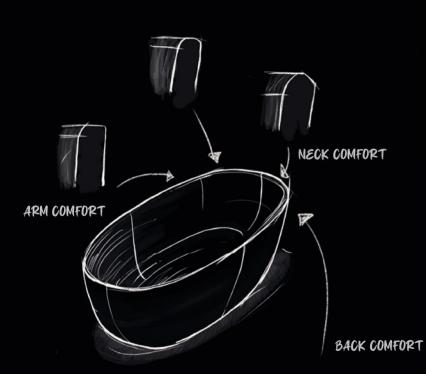
Light Industrielle

Petite Luxury

Luxury bathing should not be restricted to those with large bathrooms. The beauty and indulgence of a freestanding bath can enhance a smaller room, revealing more of the floor and creating a greater sense of space. Victoria + Albert's new range of 1500mm baths brings luxury to the most compact bathrooms. A stylish alternative to a conventional built-in bath. The Barcelona 1500, Amiata 1500 and Toulouse 1500 are all new for 2021, each 1500mm long. They complement our existing compact range, the contemporary Vetralla, ios and Edge baths, and the traditional claw-footed Shropshire and Wessex.



Refined designs






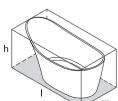
Our Victoria + Albert design team are famous for pushing the boundaries across new and existing designs; they are constantly looking to improve on what many would agree is design perfection.

Their mission to "refine and improve" is front of mind in everything they do, from exploring softer angles to enhancing ergonomics, they create features that not only look beautiful but enrich the bathing experience.

Explore our Barcelona and Toulouse collections to discover the designs.

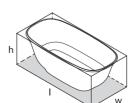






I = 1632mm/64¼" w = 794mm/31¼" h = 859mm/33¾"

O AML-N-SW-NO SM AMLM-N-SM-NO



I = 1519mm/59¾" w = 726mm/28%" h = 550mm/21%"

O AMT1-N-SW-NO M ATM1M-N-SM-NO



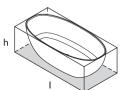
Amiata 1650

I = 1645mm/64¾" w = 800mm/31½" h = 611mm/24"

O AMT-N-SW-NO SM AMTM-N-SM-NO







Barcelona 1500

I = 1500mm/59" $w = 724 \text{mm} / 28 \frac{1}{2}$ "

h = 532mm/21"

O BA1-N-SW-NO M BA1M-N-SM-NO

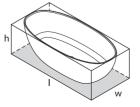


Barcelona 1700

I = 1700mm/667/8"

 $w = 808 \text{mm} / 31 \frac{3}{4}$ " h = 539mm/211/4"

O BA2-N-SW-NO SM BA2M-N-SM-NO




Barcelona 1800

I = 1800mm/70%"

w = 866mm/34%"

h = 559mm/22"

O BA3-N-SW-NO



Barcelona Classic

I = 1785mm/701/4" w = 854mm/33%"

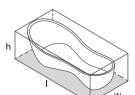
h = 552mm/21¾"

O BAR-N-SW-NO

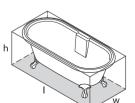
SM BARM-N-SM-NO







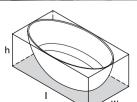
| = 1743mm/685/8" w = 748mm/291/2" h = 564mm/221/4"



I = 1744mm/68%" w = 798mm/31%" h = 646mm/25%"

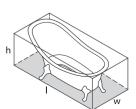






I = 1500mm/59" w = 800mm/31½" h = 547mm/21½"

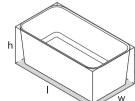
○ COR-N-SW-NO §M CORM-N-SM-NO



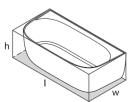
I = 1685mm/663/8" w = 842mm/331/8" h = 850mm/331/2"







I = 1498mm/59" w = 799mm/31½" h = 600mm/235%"



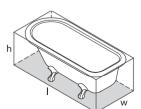
I = 1749mm/68%" w = 850mm/33½" h = 600mm/23%"







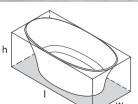
I = 1902mm/74\%" w = 910mm/35\%" h = 622mm/24\/2"



I = 1705mm/671/8" w = 776mm/301/2" h = 611mm/24"

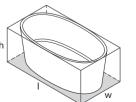






I = 1701mm/67" w = 793mm/311/4" h = 614mm/241/8"

O INN-N-SW-NO (SM) INNM-N-SM-NO

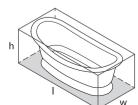


I = 1511mm/59½" w = 802mm/31% " h = 600mm/23%"

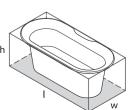
O IOS-N-SW-NO
M IOSM-N-SM-NO







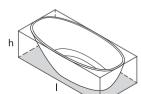
I = 1901mm/74\%" w = 870mm/34\4" h = 728mm/28\5%"



I = 1744mm/68%" w = 806mm/31¾" h = 621mm/24½"





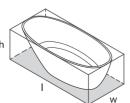


Mozzano

I = 1645mm/64¾" w = 741mm/29⅓"

h = 502mm/19¾"

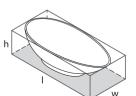
○ MOZ-N-SW-NO MOZM-N-SM-NO



Mozzano 2

I = 1685mm/66%" w = 759mm/29%" h = 550mm/215%"

○ MO2-N-SW-NO MO2M-N-SM-NO



I = 1900mm/74¾" w = 845mm/33¼"

h = 503mm/193/4"

O NAP-N-SW-NO

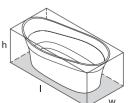
SM NAPM-N-SM-NO







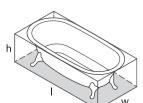
I = 1765mm/69½" w = 798mm/31¾" h = 578mm/22¾"



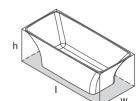
I = 1695mm/66¾" w = 798mm/31¾" h = 653mm/25¾"







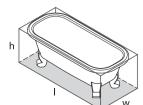
I = 1902mm/74%" w = 910mm/35%" h = 650mm/25%"



I = 1743mm/68%" w = 753mm/29%" h = 597mm/23½"







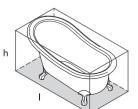
I = 1675mm/66" w = 745mm/29%" h = 603mm/2334"



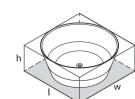
I = 1704mm/671/8" w = 809mm/317/8" h = 752mm/295/8"







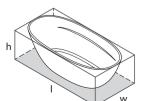
I = 1537mm/60½" w = 762mm/30" h = 786mm/31"



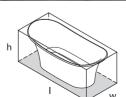
I = 1500mm/59" w = 1500mm/59" h = 600mm/23%"







I = 1702mm/67" w = 793mm/31¼" h = 528mm/20¾"




Toulouse 1500

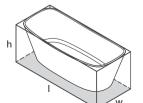
I = 1519mm/59¾" w = 744mm/29¼" h = 645mm/253/8"

Toulouse 1800

I = 1811mm/711/4" w = 808mm/313/4" h = 715mm/281/4"



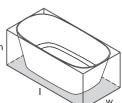




I = 1650mm/65" w = 707mm/27%" h = 580mm/22%"

Vetralla 1500 I = 1493mm/58¾" w = 739mm/29½" h = 560mm/22"

○ VET-N-SW-NO ŚM VETM-N-SM-NO



Vetralla 1650

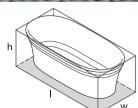
I = 1650mm/65" w = 727mm/28%"

h = 550mm/21%"

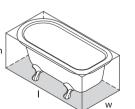
O VE2-N-SW-NO SM VE2M-N-SM-NO







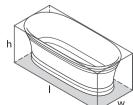
I = 1702mm/67" w = 801mm/31½" h = 598mm/23½"



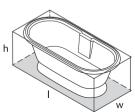
I = 1525mm/60" w = 761mm/30" h = 613mm/241/8"







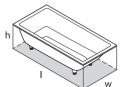
I = 1797mm/70³/₄" w = 780mm/30³/₄" h = 608mm/23⁷/₈"



I = 1741mm/68½" w = 795mm/31¼" h = 616mm/24¼"







Kaldera 4

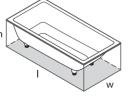
I = 1500mm/59"

w = 750mm/29½ " h = 480-486mm/18%-19%"



Kaldera 5

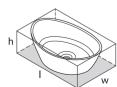
I = 1500mm/59" w = 800mm/31½" h = 480-486mm/18%-19%"



Kaldera 6

I = 1650mm/65" w = 900mm/35% "

h = 480-486mm/18%-19%"



I = 550mm/21%" w = 340mm/13%"

h = 168mm/65%"

O VB-AML-55-NO

SM VB-AML55M-SM-NO







I = 600mm/235/8" w = 413mm/161/4" h = 157mm/61/8"



Barcelona 48

I = 480mm/18%"

w = 301mm/11%"

h = 120mm/4¾"

O VB-BAR-48-NO



Barcelona 55

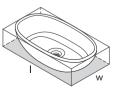
I = 546mm/21½"

w = 329mm/13''

h = 139mm/5½"

O VB-BAR-55-IO

M VB-BAR55M-SM-IO



Barcelona 64

I = 635mm/25" w = 346mm/135/8"

h = 169mm/6%"

O VB-BAR-64-NO

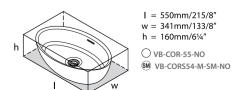
M VB-BAR64M-SM-NO





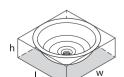


I = 550mm/21%" w = 340mm/13%" h = 100mm/3%"







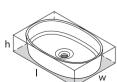


I = 400mm/15¾" w = 400mm/15¾" h = 123mm/4¾"









ios 54

 $I = 540 \text{mm}/21\frac{1}{4}$ $W = 362 \text{mm}/14\frac{1}{4}$ $h = 125 \text{mm}/4\frac{7}{8}$

○ VB-IOS-54-NO ⑤M VB-IOS54M-SM-NO



ios 80

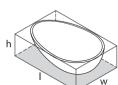
I = 810mm/31%" w = 432mm/17" h = 147mm/534"



I = 423mm/16%" w = 423mm/16%" h = 178mm/7"

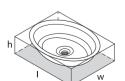






I = 570mm/22½" w = 345mm/13%" h = 156mm/6%"

○ VB-NAP-57-NO ⑤M VB-NAP57M-SM-NO



I = 510 mm/20%" w = 395 mm/15%" h = 115 mm/4%2"







I = 612mm/241/8" w = 411mm/161/8" h = 117mm/45/8"



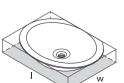
Kaali 46

I = 466mm/18%" w = 353mm/13%" h = 140mm/5½"



Kaali 60

I = 595mm/23%" w = 447mm/17%" h = 136mm/5%"

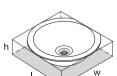


Kaali 65

I = 641mm/25¼" w = 466mm/18¾" h = 132mm/5¼"







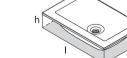
Kaali 48

I = 475mm/18¾" w = 453mm/17%" h = 136mm/5¾"



Kaldera 56

I = 560 mm/22'' $w = 358 \text{mm}/14 \frac{1}{8}''$ $h = 139 \text{mm}/5 \frac{1}{2}''$

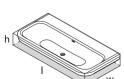


Kaldera 62

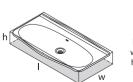
I = 610 mm/24'' w = 420 mm/161/2'' h = 134 mm/51/4''







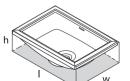
I = 999mm/393%" w = 479mm/187%" h = 135mm/53%"



I = 1145mm/451/8" w = 579mm/223/4" h = 185mm/71/4"



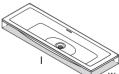




I = 512mm/201/8" w = 351mm/137/8" h = 175mm/67/8"

Rossendale 91

I = 916mm/361/8" w = 382mm/15" h = 148mm/57/8"



Rossendale 107

I = 1065mm/41%" w = 379mm/14%" h = 141mm/5½"


Rossendale 122

I = 1215mm/47%" w = 380mm/15" h = 148mm/5%"







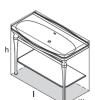






Candella 100

I = 999mm/39%" w = 479mm/18%" h = 907mm/35¾"



Candella 114

I = 1145mm/45%"

w = 579mm/223/4" h = 896mm/351/4"



I = 999mm/39%"

w = 479mm/18%" h = 915mm/36"



Metallo 114

I = 1145mm/45%"

w = 579 mm/223/4"

h = 902mm/351/2"











Metallo 61 Quartz

= 610mm/24" y = 494mm/19½" y = 945mm/37¼"



Metallo 113 Quartz

I = 1125mm/441/4"

w = 515mm/201/4" h = 938mm/36%"







victoria (+) alber t*

volcanic limestone baths



victoria (+) alber t°

Victoria + Albert (Australia) PTY Ltd

PO Box 405

Morisset, NSW 2264

Australia

Tel: 1300 737 779

Email: sales@vandabaths.com.au

Specification Showroom

House of Rohl 316-318 North Dome **Design Centre** Chelsea Harbour

London SW10 0XE

United Kingdom

Distribution partners:

Eastern Seaboard, Northern Territory & Tasmania:

Luxe by Design 30 French Avenue Brendale

OLD 4500 Australia

Tel: (07) 3265 7133

Email: sales@luxebydesign.com.au

West & South Australia

Gro Agencies PTY Ltd 2/37 Howe Street Osborne Park WA 6017 Australia

Tel: (08) 9446 3288

Email: info@groagencies.com.au

www.vandabaths.com



(O) @victoria_albert_baths



